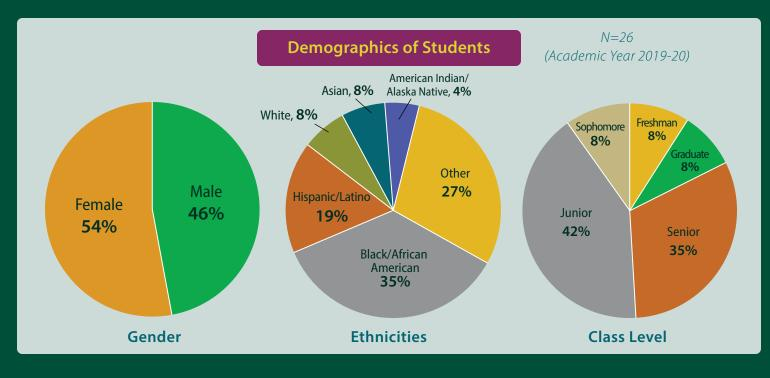
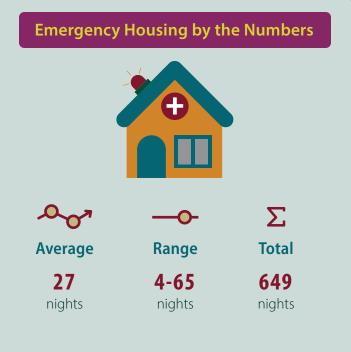
STUDENT EMERGENCY SERVICES

Student Emergency Housing

The program provides short-term housing assistance to students who are unexpectedly displaced from their homes. Students who qualify stay for up to 30 days in the residence halls and receive a meal plan.



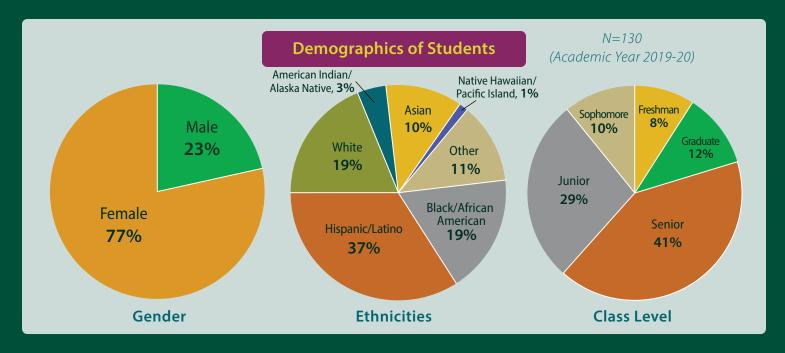
| Key Performance Indicators Year 2019-20) | | | |
|--|------------------|--------------------|--|
| | Fall '19 n=15 | Spring '20 n=11 | |
| Average Term GPA | 1.98 | 3.05 | |
| Average Term Units | 12.1 | 10.9 | |
| Enrolled in 15+ Units | 54% | 27% | |
| Full Time | 67% | 64% | |
| Good Standing | 53% | 91 % | |
| Persisted to Spring 2020 | 53% | | |
| Persisted to Fall 2020 | 40% | 73% | |
| Graduated | 20% | 0% | |





Student Emergency Fund

The program assists students who experience a financial emergency or unanticipated expenses causing short-term financial hardship that requires immediate attention to keep a student in college.



| Key Performance Indicators (Academic Year 2019-20) | | | |
|---|-----------------|------------------|--|
| | Fall '19 (n=48) | Spring'20 (n=82) | |
| Average Term GPA | 2.81 | 3.09 | |
| Average Term Units | 13.65 | 12.63 | |
| Enrolled in 15+ Units | 42% | 31% | |
| Full Time | 85% | 87 % | |
| Good Standing | 89 % | 96 % | |
| Completed Term | 100% | 99% | |
| Persisted next semester | 83% | 78% | |
| Graduated | 29 % | 28% | |

| Reasons for Applying | Number of Students | |
|--------------------------------------|--------------------|-----------|
| | Fall '19 | Spring'20 |
| Housing | 34 | 11 |
| Transportation/Car repairs | 15 | 7 |
| Misc. Bills | 11 | 5 |
| Tuition/School Supplies | 0 | 2 |
| Theft/Stolen Property Replacement | 4 | 0 |
| COVID Food and Toiletry Relief | 0 | 61 |

Note: Some students have more than one reason for applying.

Emergency Funds by the Numbers





916-278-5138 cares@csus.edu <u>https://www.csus.edu/student-</u>affairs/crisis-assistance-resource-education-support/