

How to Apply for Graduation

Presented by:

Office of the University Registrar, Degree Evaluations

Eligibility to Apply for Graduation

- Must be declared in a major (no pre-major, expressed interest or undeclared)
- ✓ Must have a major and minor (if applicable) advisor assigned
- ✓ Must have <u>earned</u> 85 units



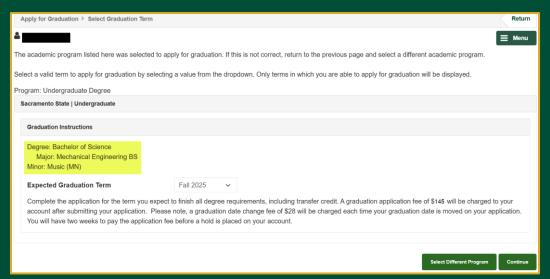
Step One

- 1) Log in to the Student Center
- 2) Click the arrow to the right of 'Academics'
- 3) Choose 'Apply for Graduation (New)'





Step Two

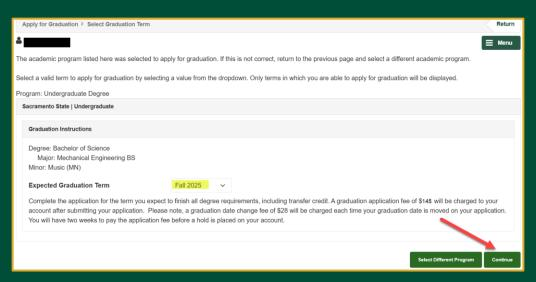


- 1) Confirm that the major and minor (if applicable) are correct
- 2) If not, please have your advisor complete a 'major/minor change form' on your behalf or, complete a 'deletion of major/minor' form in your OnBase Forms before proceeding

If you have not met the eligibility to apply for graduation, the link will not be available



Step Three

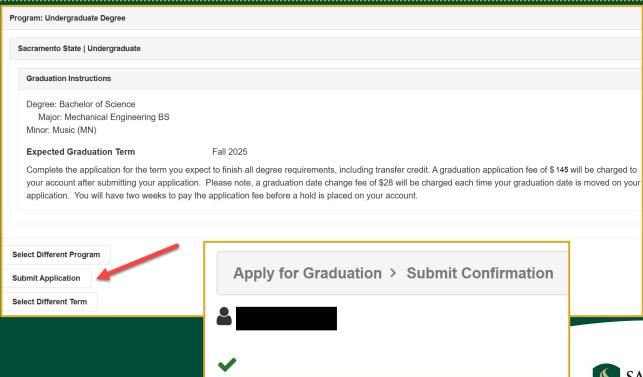


- 1) Select the appropriate 'Expected Graduation Term' from the drop down menu based on the term that <u>all of your degree requirements will be completed</u> *NOT THE COMMENCEMENT TERM YOU WANT TO PARTICIPATE IN!*
- Click 'Continue'



Step Four

1) Click 'Submit Application' and see the confirmation message



You have successfully applied for graduation.



What happens to the Graduation Application after submission?

The graduation application is routed to the Degree Advisor liaison in the Office of the University Registrar.

The student's major/minor department is able to leave feedback on the student application at any time.



Students that have applied for graduation before the soft deadline are prioritized for review.



Degree Advisors review the student account for graduation eligibility and provide feedback to the student.





Once the Degree
Advisor has
changed the
application status
to 'Evaluated by
Registrar', the
student will receive
feedback via their
CSUS email.



Graduation Application Fee

\$145 Graduation Application Fee

=

\$50 Diploma Fee +

\$95 Commencement Fee

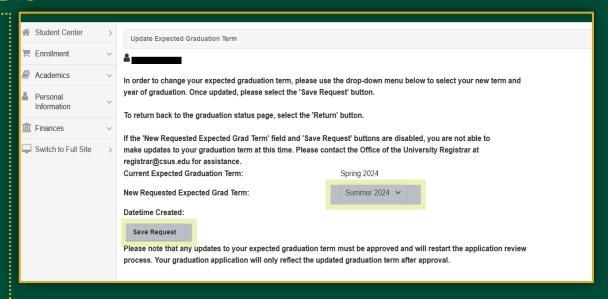


This fee is charged shortly after applying for graduation. Once it has posted, you have two weeks to pay the fee before a hold is placed on your account.



Changing your Graduation Term

- 1) If changes need to be made to your term of graduation, go back into the graduation application through the Student Center
- Click 'Update Expected Grad Term' and select the new graduation term
- Click 'Save Request'
- 4) The application will go back to the first step in the review process
- 5) Your account will be charged \$28 for a graduation date change fee





Questions?



Refer to your Degree Advisor liaison for your major found at:

https://www.csus.edu/studentlife/records-transcripts/graduationadvising/

Or, contact: Registrar@csus.edu

